



VITALITY **NETBALL WORLD CUP LIVERPOOL 2019**

EDIAGUI M



SILVER FERNS

CONTENTS

Media Contacts / 4

Media Information / 5

Venue Map / 6

Draw / 9

Silver Ferns Team / 15

Silver Ferns Management / 30

NZ Umpires / 31

Sponsors / 32

Silver Ferns History / 34

World Ranking / 35

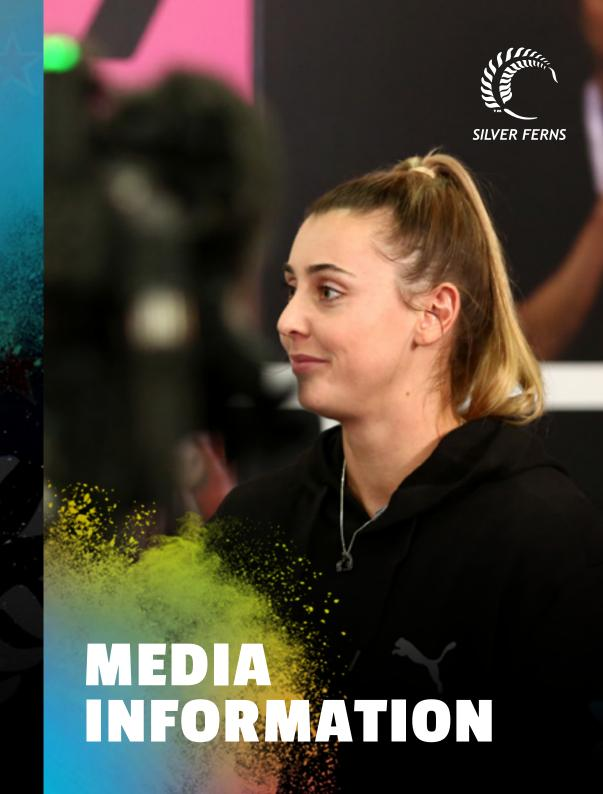
Head to Head Stats / 36

World Netball Championship Placings / 47

Through the Years / 48

Silver Ferns Captains and Coaches / 62

High Performance / 64



MEDIA CONTACTS



SILVER FERNS IN LIVERPOOL

Kerry Manders (UK based)

Head of Communications and Marketing, Media, Government Relations +64 21 410 970

SILVER FERNS IN NZ

John Whiting (NNZ based)

Communications and Channel Manager +64 27 468 8104

NETBALL WORLD CUP

Jennifer Gibbon

Digital Content & Marketing Officer Jennifer.Gibbon@NWC2019.co.uk +44 1509 277 902 | +44 7458 126 925

PHOTOGRAPHY

Official Photographer: Silver Ferns Michael Bradley Photography Michael Bradley, info@mbphoto.co.nz

MEDIA INFORMATION

All Silver Ferns matches will be played at M&S Bank Arena, Liverpool.

Post-match Mixed Zone media opportunities will be available after all Silver Ferns Test matches.

Daily media updates will be sent out.

Sign up to our mail out list by emailing mediainfo@netballnz.co.nz



M&S BANK ARENA LIVERPOOL

ADDRESS: KING'S DOCK, PORT OF LIVERPOOL, 16 MONARCHS QUAY, LIVERPOOL L3 4FP, UK







DRAW

PRELIMINARY STAGE 1

BASED ON SKY SPORT COVERAGE

Day One: Friday 12 July	UK TIME	NZ TIME	POOL	TEAM 1	TEAM 2	SKY CHANNEL
M&S Bank Arena	9.00am	8.00pm	В	New Zealand	Malawi	SS3
	9.25am	8.25pm	В	Barbados	Singapore	SPU1
	11am	10pm	A	Australia	Northern Ireland	SS3
	11.25am	10.25pm	A	Zimbabwe	Sri Lanka	SPU1
Day Two: Saturday 13 July	UKTIME	NZ TIME	POOL	TEAM 1	TEAM 2	SKY CHANNEL
M&S Bank Arena	3pm	2am		Netball Opening Cere	mony	SS3
	5pm	4am	С	Jamaica	Fiji	SS3
	5.25pm	4.25am	С	South Africa	Trinidad and Tobago	SPU1
	7pm	6am	D	England	Uganda	SS3
	7.25pm	6.25am	D	Scotland	Samoa	SPU1
	8.30am	7.30pm	A	Australia	Zimbabwe	SS3
	9.25am	8.25pm	A	Northern Ireland	Sri Lanka	SPU1
	11am	10pm	В	New Zealand	Barbados	SS3
	11.25am	10.25pm	В	Malawi	Singapore	SPU1
Day Three: Sunday 14 July	UKTIME	NZ TIME	POOL	TEAM 1	TEAM 2	SKY CHANNEL
M&S Bank Arena	3pm	2am	D	England	Scotland	SS3
	3.25pm	2.25am	D	Uganda	Samoa	SPU1
	5pm	4am	С	Jamaica	Trinidad and Tobago	SS3
	5.25pm	4.25am	С	South Africa	Fiji	SPU1
	8.30am	7.30pm	В	New Zealand	Singapore	SS3
	9.25am	8.25pm	В	Malawi	Barbados	SPU1
	11am	10pm	D	England	Samoa	SS3
	11.25am	10.25pm	D	Uganda	Scotland	SPU1
Day Four: Monday 15 July	UKTIME	NZ TIME	POOL	TEAM 1	TEAM 2	SKY CHANNEL
			Δ.	Australia	Sri Lanka	SS3
M&S Bank Arena	3pm	2am	Α			
M&S Bank Arena	3pm 3.25pm	2am 2.25am	A	Northern Ireland	Zimbabwe	SPU1
M&S Bank Arena			•		Zimbabwe Africa	SPU1 SS3

DRAW

PRELIMINARY STAGE 2

BASED ON SKY SPORT COVERAGE

Day Five: Monday 15 July	UK TIME	NZ TIME	POOL	TEAM 1	TEAM 2	SKY CHANNEL
M&S Bank Arena	9am	8pm		TBC	TBC	SS3
	9am	8pm		TBC	TBC	SPU1
	11am	10pm		TBC	TBC	SPU1
	11am	10pm	-	TBC	TBC	SS3
Day Six: Tuesday 16 July	UKTIME	NZ TIME	POOL	TEAM 1	TEAM 2	SKY CHANNEL
M&S Bank Arena	3pm	2am		TBC	TBC	SS3
	3pm	2am		TBC	TBC	SPU1
	5pm	4am		TBC	TBC	SPU1
	5pm	4am		TBC	TBC	SS3
	9am	8pm	•••••	TBC	TBC	SS3
	11am	10pm		TBC	TBC	SS3
Day Seven: Wednesday 17 July	UK TIME	NZ TIME	POOL	TEAM 1	TEAM 2	SKY CHANNEL
M&S Bank Arena	3pm	2am		TBC	TBC	SS3
	5pm	4am		TBC	TBC	SS3
	7pm	6am		TBC	TBC	SS3
	9am	8pm		TBC	TBC	SS3
	11am	10pm		TBC	TBC	SS3
Day Eight: Thursday 18 July	UKTIME	NZ TIME	POOL	TEAM 1	TEAM 2	SKY CHANNEL
M&S Bank Arena	3pm	2am		TBC	TBC	SS3
	5pm	4am		TBC	TBC	SS3
	7pm	6am		TBC	TBC	SS3
	8.30am	7.30pm		TBC	TBC	SS3
	10.30am	9.30pm		TBC	TBC	SS3
	12.30am	11.30pm		TBC	TBC	SS3
Day Nine: Friday 19 July	UKTIME	NZ TIME	POOL	TEAM 1	TEAM 2	SKY CHANNEL
M&S Bank Arena	4pm	3am		TBC	TBC	SS3
	6pm	5am		TBC	TBC	SS3
	8pm	7am		TBC	TBC	SS3

DRAW

PLAY OFFS AND PLACINGS

BASED ON SKY SPORT COVERAGE

Day Nine: Friday 19 July	UK TIME	NZ TIME	POOL	TEAM	SKY CHANNEL
M&S Bank Arena	9am	8pm		15th v 16th	SS3
	11am	10pm		13th v 14th	SS3
	3pm	2am		Group F 4th v Group G 3rd	SS3
	5pm	4am		Group F 3rd v Group G 4th	883
Day Ten: Saturday 20 July	UK TIME	NZ TIME	POOL	TEAM	SKY CHANNEL
M&S Bank Arena	9am	8pm		11th v 12th	SS3
	11am	10pm		Semi Final 1	SS3
	3pm	2am		Semi Final 2	SS3
	5pm	4am		9th v 10th	SS3
Day Eleven: Sunday 21 July	UK TIME	NZ TIME	POOL	TEAM	SKY CHANNEL
M&S Bank Arena	9am	8pm		7th v 8th	SS3
	11am	10pm		5th v 6 th	SS3
	2.30am	1.30pm		Bronze Medal Match	SS3
	5pm	4am	•••••	Final	SS3





SILVER FERNS TEAM LIST

PLAYER	POSITION	HEIGHT	D.O.B	CAPS	TEST DEBUT
Karin Burger	GK, GD, WD	184cm	12/04/1993	5	15 September 2018
Gina Crampton	WA, C	174cm	07/12/1991	26	9 October 2016
Ameliaranne Ekenasio	GS, GA	186cm	11/01/1991	25	11 January 2014
Maria Folau	GA, GS	188cm	18/02/1987	138	13 November 2005
Phoenix Karaka	GK, GD	186cm	06/11/1993	19	20 January 2014
Casey Kopua	GK, GD	188cm	19/06/1985	104	14 November 2005
Laura Langman	C, WD, WA	173cm	16/04/1986	151	12 March 2005
Bailey Mes	GS, GA, WA	186cm	27/05/1989	63	14 October 2012
Katrina Rore	GD, GK	186cm	06/05/1987	125	20 September 2008
Te Paea Selby- Rickit	GA, GS	188cm	14/01/1992	37	27 August 2016
Shannon Saunders	C, WA	178cm	12/10/1990	59	4 October 2013
Jane Watson	GK, GD	181cm	07/03/1990	29	27 August 2016



Assistant Coach // Deb Fuller Team Manager // Esther Molloy Performance Analyst // Hayden Croft Team Doctor // Dr Melinda Parnell

Strength & Conditioning Coach // Stephen Hotter Physiotherapist // Mark Overington



LAURA LANGMAN

CAPTAIN #133

POSITIONS: C. WD. WA HEIGHT: 173cm **DOB:** 16/04/1986 **TEST CAPS: 151**

DEBUT: 12/03/2005 v England Roses

#171

POSITIONS: GK. GD. WD HEIGHT: 184cm DOB: 12/04/1993 **TEST CAPS: 5**

KARIN

BURGER

DEBUT: 15/09/2018 v England Roses



After 18 months away from international netball, the Silver Ferns most capped player, dynamic midcourter Laura Langman made a remarkable return in 2018 when she assumed the captaincy. After making her Silver Ferns debut in 2005, Langman has forged an enviable record, including an incredible unbroken run of Tests since making her debut. Renowned for her high work rate and energy levels, Langman has continued the push to the boundaries be a better player. In 2016, she became the first current Silver Fern to play for an Australian team (the NSW Swifts) in the ANZ Championship.

She has since played two seasons with the Sunshine Coast-based Lightning team in the Australian league. Langman's athleticism and never-say-die attitude have often proved gamechanging attributes. Held in high esteem, Langman has gone on to become one of the most influential and respected midcourters in world Netball. Capable of playing all three midcourt positions, Langman is blessed with dazzling speed and athleticism, the super-talented athlete being renowned for her all-round abilities on both attack and defence. Langman will captain the Silver Ferns at her fourth Netball World Cup in Liverpool, 2019 after also representing New Zealand at the sport's pinnacle event in 2007, 2011 and 2015. She has also attended three Commonwealth Games [2006, 2010, 2014].

Making her Silver Ferns debut in 2018, Karin Burger is testament to the fact resilience and perseverance pays off after she made the bold decision to come to New Zealand from South Africa as an 18-year-old in 2012 to chase her Netball dream. Burger made the change from in-circle defender to wing defence during the 2018 ANZ Premiership season with great success. Very quick off the mark, tall for the position and robust, Burger made an instant hit in the position to be a regular starter and just keeps getting better.

An impressive athlete, Burger was a standout figure during the 2018 and 2019 domestic seasons with her consistently high standards, ability to make things happen and on-court tenacity. Being able to play all three defensive positions is another string to her bow. In 2019, Burger was one of five Silver Ferns named to take part in their first Netball World Cup.



GINA **CRAMPTON**

#164

POSITIONS: WA, C HEIGHT: 174cm DOB: 07/12/1991 **TEST CAPS: 26**

DEBUT: 09/10/2016 v Australian Diamonds

AMELIARANNE EKENASIO

POSITIONS: GS. GA HEIGHT: 186cm DOB: 11/01/1991 **TEST CAPS: 25**

DEBUT: 08/10/2014v Australian Diamonds



After missing out on the 2018 Commonwealth Games team, it didn't take long for slick midcourter Gina Crampton to earn a recall. Making her comeback to the Silver Ferns for the 2019 Northern Quad Series, Crampton cemented her spot in the 2019 Netball World Cup team following a standout domestic season. Crampton first came to prominence in 2015.

Predominantly a wing attack but also an effective centre, the livewire midcourter showcased her skillsets through her speed, drive off the line and adept feeding ability to win the Aspiring Silver Fern award at the New Zealand Netball Awards in 2015. Making her international debut in 2016, Crampton has continued to build on her all-round abilities. Fit and fast on attack, Crampton is also an effective spoiler on defence. A fine all-round athlete, maturity and experience has added to Crampton's consistency which was a standout for the Steel during the 2019 domestic season.

Born in Queensland but of Ngapuhi heritage, stylish shooter Ameliaranne Ekenasio (nee Wells) moved to New Zealand in 2014 after coming through the Australian system. She spent four years [2011-14] with the Queensland Firebirds but struggled for regular court time and was snapped up by the Central Pulse for the 2015 ANZ Championship. More consistent game time paid dividends, a growing confidence resulting in impressive individual performances for the athletic shooter with the spectacular high-arching shot. Able to play both shooting roles, Ekenasio is an excellent mover, with quick hands and feet, is good in the tight spaces and has an unwavering willingness to put the shots up from anywhere.

Just months after the birth of her first child, Ekenasio made her return to elite level netball with the FAST5 Ferns in late 2017. She continued that upward trend shortly after when sealing a spot in the Silver Ferns team for the 2018 Commonwealth Games. A tall, agile and graceful athlete, Ekenasio gained her first selection to the Silver Ferns in 2014. A player with real flair, Ekenasio's growing confidence has pushed her game to new levels, resulting in a standout 2019 domestic season for the Pulse.



MARIA **FOLAU**

POSITIONS: GA, GS HEIGHT: 188cm DOB: 18/02/1987 **TEST CAPS: 138**

DEBUT: 13/11/2005 v Jamaican Sunshine Girls

PHOENIX KARAKA

#155

POSITIONS: GK, GD HEIGHT: 186cm DOB: 06/11/1993 **TEST CAPS: 19**

DEBUT: 20/01/2014 v England Roses



A naturally gifted shooter, Maria Folau (nee Tutaia) has been a mainstay of the Silver Ferns for well over a decade. One of the most feared shooters in world Netball with her uncanny skill of being able to convert shots from all points of the circle, Folau made her debut for the Silver Ferns in 2005, the same year she was part of the NZU21 World Youth Championship-winning team. Earmarked as a quality performer from a young age, the stylish Folau had made significant strides by the time she reached 20, becoming a regular in the Silver Ferns starting line-up by the end of 2006. Folau's game has continued to flourish, maturity and a wealth of experience adding to her considerable skill set.

A graceful athlete, Folau has continued to evolve as a player, her repertoire growing alongside her general attacking and defensive games. In a significant personal milestone, Folau became the fourth Silver Fern to achieve 100 Test caps at Netball World Cup Sydney 2015. Now living in Australia, Folau is currently plying her trade with the Adelaide Thunderbirds and will attend her fourth Netball World Cup for the Silver Ferns in Liverpool 2019. She has also played in four Commonwealth Games [2006, 2010, 2014, 2018].

Last playing for the Silver Ferns in early 2018, athletic defender Phoenix Karaka has made a triumphant return to earn her place in the team for the 2019 Netball World Cup. Relishing the captaincy duties with the Mystics during 2019, Karaka led from the front to return a consistently high standard of performance throughout the season. A menace with her long reach and athletic ability, the rangy defender took her game to new levels in an inspiring season. Having played for the Steel and Pulse before returning home to Auckland and the Mystics, experience is paying dividends for Karaka who made her Silver Ferns debut in 2014.

Able to move comfortably between the two in-circle defensive positions, Karaka has a strong all-round skill set with her movement and ball handling ability. Karaka has developed into a classy defender with her athleticism, tight marking, ability in the air and sense of awareness for the intercept. Showing her versatility, athleticism and ability to adapt, Karaka was a key component in the midcourt for the FAST5 Ferns winning exploits during the 2016 FAST5 World Series. Rising through the NZU21 and NZSS teams, Karaka has built on a strong pedigree after being part of the 2013 World Youth Cup winning team while also being a member of the Silver Ferns at the 2015 World Cup.



CASEY **KOPUA**

#135

POSITIONS: GK, GD HEIGHT: 188cm DOB: 19/06/1985 **TEST CAPS: 104**

DEBUT: 14/11/2005 v Barbados

BAILEY MES

#150

POSITIONS: GS, GA, WA

HEIGHT: 186cm DOB: 27/05/1989 **TEST CAPS: 63**

DEBUT: 14/10/2012 v SPAR Proteas



In her swansong event, inspiring former captain Casey Kopua (nee Williams) will attend her fourth Netball World Cup event in Liverpool, 2019. A proven performer over a long time, Kopua has returned after the birth of her first child and international retirement to have one last tilt at the sport's pinnacle event. An in-circle defender of outstanding quality, Kopua fulfilled her early promise when making her Silver Ferns debut in 2005. Earlier that year, Kopua had been a member of the NZU21 World Youth Championship winning team.

A match-winner and one of the game's greatest defenders, Kopua showed her durability when returning from a nine-month lay-off, recovering and rehabilitating from a serious knee injury, to lead the team at Netball World Cup Sydney 2015. During 2014, Kopua captained the Silver Ferns for a record 62nd time, eclipsing Lyn Gunson's long-held record of 61 Tests as captain.

The popular Kopua became the sixth Silver Fern to reach the 100-Test milestone in 2015 during the Constellation Cup. Kopua has brought a strong work ethic to the Netball court, is fiercely proud and loyal to the core. Setting the on-court standards with her strength in the air, throughcourt carries, ability to make an intercept out of nothing and single-mindedness, others feed off Kopua's sheer determination, a player who leads by example. Kopua was awarded an Officer of the New Zealand Order of Merit for her services to Netball in the Queen's Birthday Honours in 2011. She has also represented New Zealand at three Commonwealth Games (2006, 2010, 2014).

Growing in stature through the 2019 domestic season, helped athletically-gifted shooter Bailey Mes resurrect her international career with a recall to the Silver Ferns for the Netball World Cup in Liverpool. Time away after the 2018 Commonwealth Games helped Mes refocus, experience playing a key role in her progressively strong form through 2019. An impressive player in the air and an astute reader of the game, Mes relished her senior status in the Mystics line-up with her quidance and all-round court play. Always a bundle of energy and athleticism, there's no doubting the lofty shooter's fitness and natural ability after making her debut in 2012 when she was the bolter in the Silver Ferns team of that year.

A serious knee injury dashed her chances in 2013 but she bounced back to regain selection the following year and was a key performer in the FAST5 Ferns successfully defending their FAST5 Netball World Series title. She repeated that effort with the 2018 FAST5 Ferns team. At her best, a dynamic player, fleet-footed and possessing an impressive standing jump, the 1.87m Mes has all the necessary attributes as she showcased on the back of an outstanding Netball World Cup Sydney 2015. Has the ability to produce something out of the ordinary.



KATRINA RORE

POSITIONS: GD, GK HEIGHT: 186cm DOB: 06/05/1987 **TEST CAPS: 125**

DEBUT: 20/09/2008 v Australian Diamonds

SHANNON SAUNDERS

#152

POSITIONS: C, WA HEIGHT: 188cm DOB: 12/10/1990 **TEST CAPS: 59**

DEBUT: 04/10/2013 v Australian Diamonds



Missing time early in 2019, former captain Katrina Rore (nee Grant) bounced back in style to earn a recall for the Silver Ferns 2019 Netball World Cup team. Previous to that, Rore had been a regular in the Silver Ferns since making her debut as a 21-year-old in 2008 and has since gone on to become the fourth-most capped player. Rore reached a significant personal milestone in 2017 when becoming just the seventh Silver Fern to register 100 international appearances. Now helping quide a new generation of Silver Ferns, Rore has grown with the game, delivering a sterling contribution to netball in New Zealand, both domestically and internationally. As a mainstay at the Wellington-based Pulse over the last 10 years, Rore produced an impressive 2019 domestic season on the back of her leadership qualities and strong work ethic. An astute reader of the game on defence, Rore is capable of making her presence felt in an aerial contest as well as the close-marking situation.

She presents all the hallmarks required of an in-circle defender with the ability to switch from a tight marking situation to a hunting role. Ever-alert to intercept opportunities, Rore's reliable hands and quick feet give her a strong presence when turning defence into attack. The athletic and versatile defender can seamlessly switch between the two in-circle defensive positions as well as cover the wing defence role where her height, speed off the mark and awareness of defending space are valuable assets. Rore is lining up for her third World Cup in 2019 after also playing in the 2011 and 2015 events. She has also played for the Silver Ferns at three Commonwealth Games tournaments [2010, 2014 and 2018].

Not featuring since the 2018 Commonwealth Games, hard-working midcourter Shannon Saunders (nee Francois) won her spot back in the Silver Ferns for the 2019 Netball World Cup in Liverpool on the back of an impressive domestic season. A stalwart in the Steel midcourt where she predominantly plays centre, Saunders started out as a wing attack, so provides the necessary cover to play both positions to a high standard. The opportunity to have a full pre-season with the Steel and refocus her priorities have given Saunders a new lease of life, the tireless midcourter delivering a succession of consistent and top-quality performances during 2019.

Saunders got her break for higher honours in 2013 when called into the Silver Ferns squad as cover and quickly made a mark with her speed and fitness levels while also making her debut. She remained a permanent fixture until 2018. A product of Motueka High School, near Nelson, Saunders' Netball career gained traction when she headed to Otago University, finding her niche with a young Southern Steel team and going on to become an integral member since joining them in 2012. A no-frills type of player, Saunders is a whole-hearted performer who can match it with the best through her dogged determination, relentless commitment and ability to execute.



TE PAEA **SELBY-RICKIT** #161

POSITIONS: GA, GS HEIGHT: 188cm DOB: 14/01/1992 **TEST CAPS: 37**

DEBUT: 27/08/2016 v England Roses

JANE WATSON

#160

POSITIONS: GK, GD HEIGHT: 181cm DOB: 07/03/1990 TEST CAPS: 29

DEBUT: 27/08/2016 v England Roses



Rebounding in style after missing out on the Northern Quad Series earlier in the year, lofty shooter Te Paea Selby-Rickit quickly earned a Silver Ferns recall for the 2019 Netball World Cup. Benefitting from a full pre-season with the Steel, including specialist shooting sessions throughout the season, Selby-Rickit's game continued on an upward trend in 2019. Able to play both shooting roles with equal effect make Selby-Rickit a valuable asset.

After making her Silver Ferns debut in 2016, Selby-Rickit has become a leader in an influential Steel attack line, consistent court time over the last couple of seasons adding to her repertoire and court craft. Height, shooting nous and attacking smarts make Selby-Rickit a constant threat in the circle while her subtle court craft extends to clever off-loads and the ability to be a playmaker. A strong mover while also having the ability to play a holding role make Selby-Rickit a dangerous shooting opponent. Selby-Rickit will be making her Netball World Cup debut for the Silver Ferns.

Missing out on selection for the Silver Ferns 2018 Commonwealth Games campaign did not keep dynamic defender Jane Watson out of the limelight for long. Watson surged back into the Silver Ferns team late last year after an inspiring season for the Tactix, followed by another strong domestic campaign in 2019, captaincy duties adding to her growth, to cement her place in the 2019 Netball World Cup team. Growing up playing football, Watson was a late starter to netball but her lean and athletic frame have conspired to make her a quality in-circle defender.

A stellar season for the Steel in 2016 resulted in selection to the Silver Ferns squad which turned into a late injury replacement call-up for the Netball Quad Series. Watson grabbed the opportunity with both hands to deliver an impressive series of games over the 2016 international season. A dynamic vertical leap, long reach, speed off the mark and ability to hunt for ball outside the circle make Watson a dangerous and effective defender who has the knack of creating turnover ball at key moments. Watson, who was the 2017 ANZ Premiership Player of the Year, will be making her Netball World Cup debut for the Silver Ferns.



NOELINE TAURUA **HEAD COACH** #108





On the back of an enviable record, the popular Noeline Taurua was installed as the 11th Silver Ferns coach in 2018. A mercurial goal attack, Taurua played in the 1995 World Cup and 1998 Commonwealth Games for the Silver Ferns before a knee injury ended her career. She quickly moved into coaching, working her way through the ranks while fashioning a stellar career at elite domestic level in both New Zealand and Australia. Taurua was an assistant coach for the Silver Ferns in 2011 and was the only coach to lead a New Zealand side to an ANZ Championship title, having overseen the Waikato Bay of Plenty Magic's win in 2012. She took over the Southern Steel in 2015, claiming the former Trans-Tasman Netball League Minor Premiership in her first campaign with an unbeaten record in the regular season.

With a Masters of Science in performance coaching, Taurua has tasted success on both sides of the Tasman. Plying her trade in Australia, Taurua made a sensational impact when leading new team Sunshine Coast Lightning to back-to-back premierships. Wellrespected and affable, Taurua is at home in the high performance environment where she has proven knack of getting the best out of her players. In a first, Taurua continues to take on the dual roles of coaching the Silver Ferns and Sunshine Coast Lightning.

Deb Fuller was appointed Silver Ferns assistant coach to Noeline Taurua in September 2018, ahead of the end-of-season international programme and the pair's introduction to the world stage. Fuller has had extensive coaching experience at the elite domestic level, during the former trans-Tasman league, during which she was assistant coach with the Northern Mystics in 2009 and 2010 before taking over the head coach's role for four years, in 2011 and 2012, and 2014 and 2015.

The former Silver Fern was also appointed coach of the FAST5 Ferns in 2018, Fuller continuing New Zealand's rich legacy in the shortened version of the game after guiding the team to the Netball World Series title for a seventh time, in Melbourne. Before taking over the assistant coach's role with the Silver Ferns, the Mount Maunganui-domiciled Fuller worked with Waikato Bay of Plenty in a high performance capacity.

SILVER FERNS MANAGEMENT



ESTHER MOLLOY TEAM MANAGER



STEPHEN HOTTER STRENGTH AND CONDITIONING



MARK OVERINGTON PHYSIOTHERAPIST



DR MELINDA PARNELL **TEAM DOCTOR**

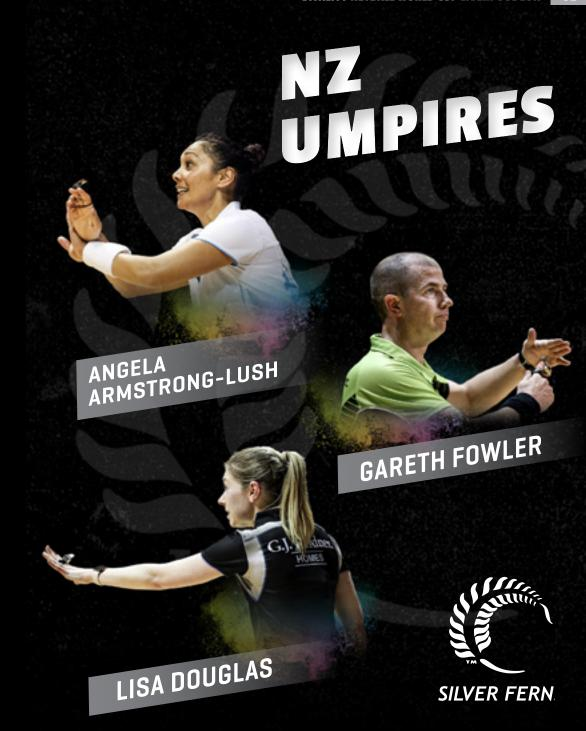


HAYDEN CROFT PERFORMANCE ANALYST



KERRY MANDERS HEAD OF COMMUNICATIONS AND MARKETING





WITH THANKS TO OUR PARTNERS

















































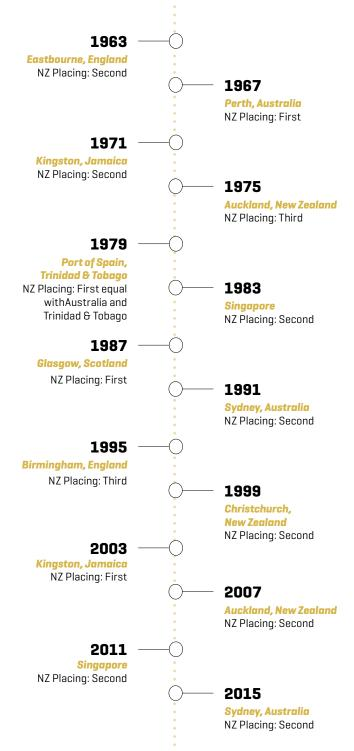






SILVER FERNS HISTORY

AT THE NETBALL WORLD CUP



WORLD RANKINGS

CORRECT AS AT 21 JUNE 2019

RANKING	TEAM	PLAYED	WEIGHTED	POINTS	RATING
1	Australia	52	40	8372	209
2	England	58	47	8134	173
}	Jamaica	33	25	4303	172
l	New Zealand	64	49	8413	172
i	South Africa	46	35	5009	14
3	Malawi	34	27	3222	119
'	Uganda	35	27	3219	119
3	Northern Ireland	28	20	2219	111
1	Scotland	27	21	2326	111
.0	Trinidad & Tobago	20	15	1599	107
.1	Wales	30	22	2133	97
.2	Barbados	34	25	2371	95
L 3	Zimbabwe	28	23	1929	84
.4	Fiji	33	27	2254	83
.5	Samoa	20	14	1129	81
L 6	Zambia	38	28	2055	73
.7	Cook Islands	15	13	915	70
.8	Papua New Guinea	21	14	897	64
.9	Sri Lanka	18	13	667	51
20	Ireland	36	25	1229	49
21	Grenada	20	18	808	45
2	St Vincent & Grenadines	11	11	486	44
:3	Botswana	33	25	938	38
4	Singapore	49	35	1292	37
:5	Canada	22	18	622	35
26	Malaysia	24	22	731	33
27	Hong Kong	29	25	627	25
28	Bermuda	8	4	80	20
9	Tonga	11	9	172	19
30	Gibraltar	18	13	222	17
1	Namibia	24	21	347	17
12	USA	14	11	130	12
3	St Maarten	15	11	8	1
4	Chinese Taipei	13	9	0	0
5	Israel	14	9	0	0
6	Thailand	13	11	0	0
37	Switzerland	11	6	0	0
18	Argentina	9	8	0	0













HEAD TO HEAD



NEW ZEALAND

AUSTRALIA

NEW ZEALAND

BARBADOS

146	Played	146
51	Won	93
2	Drawn	2
35%	% Wins	64%
6	Consecutive Wins	10
67 goals, 21 July 2007	Highest Score	68 goals, 21 October 2012 68 goals, 9 October 2016
11 goals, 20 August 1938	Lowest Score	27 goals, 14 August 1948 27 goals, 1 February 1985 27 goals, 3 February 1985
25 goals, 29 October 2005	Biggest Win	31 goals, 28 August 1948
	Previous 5 Meetings	
2018	Australia 57 def New Zealand 42	7 October
	Australia 56 def New Zealand 47	10 October
	New Zealand 55 def Australia 44	14 October
	Australia 58 def New Zealand 47	18 October
2019	Australia 53 def New Zealand 50	20 January
	Winning Margins	
27	Between 1 and 5 goals	42
10	6 and 10	23
13	11 and 20	19
1	21 and 30	8
-	31 and 40	1
-	41+	-

wn Vins Score Score St Win Meetings d Barbadas 22	0 0 0% 0 45 goals, 13 July 2003 19 goals, 18 December 1970
lins tive Wins t Score Score st Win	0% 0 45 goals, 13 July 2003 19 goals, 18 December 1970 -
tive Wins t Score Score st Win	0 45 goals, 13 July 2003 19 goals, 18 December 1970 -
t Score Score st Win Meetings	45 goals, 13 July 2003 19 goals, 18 December 1970 -
Score st Win Meetings	19 goals, 18 December 1970 -
st Win Meetings	-
Meetings	-
-	
d Barbados 22	
u DUI DUUUS 22	3 July
d Barbados 45	13 July (WC 11)
d Barbados 21	14 November
d Barbados 22	10 October (CWG XIX)
d Barbados 28	7 August (NWC14)
Margins	
and 5 goals	-
	-
	-
nd 30	-
	Margins and 5 goals d 10 d 20 d 30 d 40

















|--|

ENGLAND

NEW ZEALAND

JAMAICA

95	Played	95
83	Won	10
2	Drawn	2
87%	% Wins	11%
41	Consecutive Wins	4
78 goals, 7 July 2001	Highest Score	64 goals, 20 January 2018 - ET
23 goals, 1 February 1985	Lowest Score	19 goals, 1 February 1985
48 goals, July 7 2001	Biggest Win	13 goals, 15 September 2018 13 goals, 13 January 2019
	Previous 5 Meetings	
2017	New Zealand 62 d England 55	13 September
2018	England 64 d New Zealand 57 - ET	20 January
	England 54 d New Zealand 45	11 April (CWG XX)
	England 52 d New Zealand 39	15 September
2019	England 54 d New Zealand 41	13 January
	Winning Margins	
8	Between 1 and 5 goals	6
16	6 and 10	2
25	11 and 20	2
24	21 and 30	-
8	31 and 40	-
2	41+	-

56	Played	56
49	Won	5
2	Drawn	2
88%	% Wins	9%
17	Consecutive Wins	3
80 goals, 12 July 2007	Highest Score	63 goals, 12 July 1991
32 goals, 10 May 1996	Lowest Score	20 goals, 22 August 1967
48 goals, 2 May 1990	Biggest Win	9 goals, 3 March 2002
	Previous 5 Meetings	
2016	New Zealand 61 d Jamaica 38	14 September
	New Zealand 66 d Jamaica 38	17 September
	Jamaica 59 d New Zealand 51	22 March
2018	Jamaica 59 d New Zealand 53	24 March
	Jamaica 60 def New Zealand 55	15 April (CWG)
	Winning Margins	
10	Between 1 and 5 goals	1
5	6 and 10	4
13	11 and 20	-
15	21 and 30	-
4	31 and 40	-
2	41+	-

















И
ı
╡
11
Y
Z
٦
A
I
A
V
V

MALAWI

NEW ZEALAND

NORTHERN IRELAND

10	Played	10
9	Won	1
0	Drawn	0
90%	% Wins	10%
9	Consecutive Wins	0
85 goals, 10 November 2007	Highest Score	57 goals, 8 April 2018
50 goals, 25 July 2014	Lowest Score	26 goals, 10 Nov 2007
59 goals, 10 November 2007	Biggest Win	4 goals, 8 April 2018
	Previous 5 Meetings	
2013	New Zealand 72 d Malawi 39	31 October
2014	New Zealand 50 d Malawi 47	25 July (CWG XX)
2015	New Zealand 57 d Malawi 49	12 August (NWC 14)
2018	New Zealand 75 d Malawi 42	21 March
	Malawi 57 d New Zealand 53	8 April (CWG XXI)
	Winning Margins	
1	Between 1 and 5 goals	1
1	6 and 10	-
1	11 and 20	-
1	21 and 30	-
4	31 and 40	-
1	41+	-

10	Played	10
10	Won	0
0	Drawn	0
100%	% Wins	0%
10	Consecutive Wins	0
112 goals, 2 August 1963	Highest Score	29 goals, 27 July 2014
52 goals, 4 August 1985	Lowest Score	4 goals, 2 August 1963
108 goals, 2 August 1963	Biggest Win	-
	Previous 5 Meetings	
1985	New Zealand 69 d Northern Ireland 10	19 July
	New Zealand 52 d Northern Ireland 15	4 August
1991	New Zealand 93 d Northern Ireland 21	19 July
1999	New Zealand 92 d Northern Ireland 26	27 September
2014	New Zealand 78 d Northern Ireland 29	27 July
	Winning Margins	
-	Between 1 and 5 goals	-
-	6 and 10	-
-	11 and 20	-
-	21 and 30	-
2	31 and 40	=
8	41+	-

















IEW ZEALA	N
EW ZEALA	1
W ZEALA	
V ZEALA	
ZEALA	V
EALA	Z
ALA	
LA	
A	I
1	/
	1

SINGAPORE

NEW ZEALAND

SOUTH AFRICA

4	Played	4					
4	Won	0					
0	Drawn	0					
100%	% Wins	0%					
4	Consecutive Wins	0					
117 goals, 1974	Highest Score	17 goals, 1975					
42 goals, 1970	Lowest Score	5 goals, 1967					
108 goals, 1975	108 goals, 1975 Biggest Win						
	Previous 5 Meetings						
1967	New Zealand 74 d Singapore 5	25 August (NWC 2)					
1970	New Zealand 42 d Singapore 11	3 November					
1974	New Zealand 117 d Singapore 9	15 October					
1975	New Zealand 64 d Singapore 17	28 August (NWC 4)					
	Winning Margins						
=	Between 1 and 5 goals	-					
-	6 and 10	-					
-	11 and 20	-					
-	21 and 30	-					
1	31 and 40	-					
3	41+	-					

33	Played	33
32	Won	1
0	Drawn	0
97%	% Wins	3%
29	Consecutive Wins	1
94 goals, 31 July 2006	Highest Score	60 goals, 20 January 2019 - ET
41 goals, 14 August 1967	Lowest Score	13 goals, 10 August 1963
69 goals, 31 July 2006	Biggest Win	2 goals, 22 July 1995
	Previous 5 Meetings	
2017	New Zealand 70 d South Africa 39	5 February
	New Zealand 63 d South Africa 56	26 August
2018	New Zealand 51 d South Africa 46	25 January
	New Zealand 61 d South Africa 37	18 September
2019	New Zealand 62 d South Africa 60 - ET	20 January
	Winning Margins	
3	Between 1 and 5 goals	1
1	6 and 10	-
5	11 and 20	-
6	21 and 30	-
8	31 and 40	-
9	41+	=













VS



`	
---	--

SRI LANKA

NEW ZEALAND

TRINIDAD & TOBAGO

4	Played	4
4	Won	0
0	Drawn	0
100%	% Wins	0%
4	Consecutive Wins	0
116 goals, 28 July 2002	Highest Score	26 goals, 28 July 2002
89 goals, 5 August 1963	Lowest Score	9 goals, 5 August 1963
90 goals, 28 July 2002	Biggest Win	-
	Previous 5 Meetings	
1963	New Zealand 89 d Sri Lanka 9	5 August (NWC 1)
1983	New Zealand 76 d Sri Lanka 19	18 June (NWC 6)
1998	New Zealand 92 d Sri Lanka 16	17 Sept (CG XVI)
2002	New Zealand116 d Sri Lanka 26	28 July (CG XVII)
	Winning Margins	
-	Between 1 and 5 goals	=
-	6 and 10	-
-	11 and 20	-
-	21 and 30	-
-	31 and 40	-
4	41+	=

21	Played	21		
19	Won	1		
1	1 Drawn			
90%	% Wins	5%		
8	Consecutive Wins	1		
75 goals, 6 July 1999	Highest Score	53 goals, 16 April 1992		
29 goals, 29 April 1978	Lowest Score	20 goals, 2 February 1985		
52 goals, 6 July 2011	Biggest Win	1 goal, 7 May 1988		
	Previous 5 Meetings			
1992	New Zealand 57 d Trinidad & Tobago 47	11 April		
	New Zealand 57 d Trinidad & Tobago 53	16 April		
1999	New Zealand 74 d Trinidad & Tobago 41	29 September (NWC10)		
2011	New Zealand 75 d Trinidad & Tobago 23	6 July (NWC13)		
2015	New Zealand 74 d Trinidad & Tobago 38	8 August (NWC14)		
	Winning Margins			
6	Between 1 and 5 goals	1		
3	6 and 10	-		
4	11 and 20	-		
3	21 and 30	-		
2	31 and 40	-		
1	41+	-		

HEAD TO HEAD







NEW ZEALAND

UGANDA

2	Played	2
2	Won	0
0	Drawn	0
100%	% Wins	0%
2	Consecutive Wins	0
76 goals, 14 August 2015	Highest Score	51 goals, 5 April 2018
64 goals, 5 April 2018	Lowest Score	33 goals, 14 August 2015
43 goals, 14 August 2015	Biggest Win	-
	Previous 5 Meetings	
2015	New Zealand 76 d Uganda 33	14 August (NWC 14)
2018	New Zealand 64 d Uganda 51	5 April (CWG XXI)
	Winning Margins	
=	Between 1 and 5 goals	-
-	6 and 10	-
1	11 and 20	-
-	21 and 30	-
-	31 and 40	-
1	41+	=

WORLD NETBALL CHAMPIONSHIP PLACINGS

COUNTRY Number of Teams	2015 (16)	2011 (16)	2007 (16)	2003 (24)	1999 (26)	1995 (27)	1991 (20)	1987 (17)	1983 (14)	1979 (19)	1975 (11)	1971 (9)	1967 (8)	1963 (11)
						12			9	12				
Australia	1	1	1	2	1	1	1	2	1	1	1	1	2	1
Bahamas					• • • • • • • • • • • • • • • • • • • •		• · · · · · · · · · · · · · · · · · · ·			18	•	9		
Barbados	13	11	13	7	10	11		6		8		•		
Bermuda				22	•	24		10		19	•			
Botswana		13	10		•••••						•			
Canada	•			21	13	13	6	10	12	11		************		
Cayman Island	•			24	23	21	16		•	• • • • • • • • • • • • • • • • • • • •	•		•	
Cook Islands		***************************************	7	11	7	7	5	6	• · · · · · · · · · · · · · · · · · · ·	*************	*		• · · · · · · · · · · · · · · · · · · ·	
England	3	3	4	4	3	4	4	4	4	4	2	3	4	3
Fiji	11	10	9	8	6		11	8	• · · · · · · · · · · · · · · · · · · ·		8		•	
Grenada					• · · · · · · · · · · · · · · · · · · ·		• · · · · · · · · · · · · · · · · · · ·	•	•	15	• · · · · · · · · · · · · · · · · · · ·		*	
Hong Kong	••••	• • • • • • • • • • • • • • • • • • • •		23	24	23	17	•	13		• · · · · · · · · · · · · · · · · · · ·		•	
Jamaica	4	4	3	3	4	5	3	5	5	5	5	4	6	5
Malawi	6	6	5		11	8		• · · · · · · · · · · · · · · · · · · ·	•		*		•	
Malaysia	•••••	16	16		19	26	19	17	11		•••••		•	,
Malta		• · · · · · · · · · · · · · · · · · · ·			• • • • • • • • • • • • • • • • • • • •	27		•	• · · · · · · · · · · · · · · · · · · ·		•		• · · · · · · · · · · · · · · · · · · ·	
Nambia		• · · · · · · · · · · · · · · · · · · ·			• • • • • • • • • • • • •	16	13	•	• · · · · · · · · · · · · · · · · · · ·		**********		***********	
New Zealand	2	2	2	1	2	3	2	1	2	1	3	2	1	2
Niue				12	25		• · · · · · · · · · · · · · · · · · · ·	•	• · · · · · · · · · · · · · · · · · · ·	• · · · · · · · · · · · · · · · · · · ·	• · · · · · · · · · · · · · · · · · · ·		•	
N Ireland		8		·· . ······	16	18	12	10	7	17	9	8	*	11
PNG	••••			···•·······	18	15	14	14	•		11		•	
R of Ireland	••••				• • • • • • • • • • • • • • • • • • • •	25	10	15	•	10	• · · · · · · · · · · · · · · · · · · ·		•	• • • • • • • • • • • • • • • • • • • •
ST Kitts / Nevis					**********				•	6	*		•	• • • • • • • • • • • • • • • • • • • •
ST Lucia	••••	• · · · · · · · · · · · · · · · · · · ·		16		•		•	•	13	• · · · · · · · · · · · · · · · · · · ·		•	
Samoa	10	12	8	6	9	9	8	•	• · · · · · · · · · · · · · · · · · · ·		• · · · · · · · · · · · · · · · · · · ·		• · · · · · · · · · · · · · · · · · · ·	
Scotland	12		13	15	20	22	9	9	6	9	6	6	7	8
Singapore	15	15	15		12	20	18		10		10		8	
South Africa	5	5	6	5	5	2							. 3	6
Sri Lanka	16	14			21	19	15	16	14	• • • • • • • • • • • • • • • • • • • •	•			9
ST Vincent / Grenadines	10			13		10				16	• • • • • • • • • • • • • • • • • • • •		•	
Tonga					22		• • • • • • • • • • • • • • • • • • • •				• • • • • • • • • • • • • • • • • • • •		• • • • • • • • • • • • • • • • • • • •	
Trinidad & Tobago	9	7	11	10	8	6		2	3	1	4	4	5	4
Uganda	8		1.1	10						13				7
USA				9	15	14	• • • • • • • • • • • • • • • • • • • •		• • • • • • • • • • • • • • • • • • • •	13	• • • • • • • • • • • • • • • • • • • •		• • • • • • • • • • • • • • • • • • • •	
Vanuatu				J	26	14	20	l						
Wales	7	9	12	14	26 14	17	- 20 - 7	13	8	6	6	7	•	10
West Indies	/		12	14	14	1/	/	13		0		/	•	7
Zambia	1/1				17	•			• • • • • • • • • • • • • • • • • • • •		• • • • • • • • • • • • • • • • • • • •		•	·····/
Lamula	14	L			17	L								L

NETBALL WORLD CHAMPIONSHIPS 7-16 AUGUST 2015 SYDNEY, AUSTRALIA

TEAM

Jodi Brown, Kayla Cullen, Leana de Bruin, Shannon François, Katrina Grant, Phoenix Karaka. Casey Kopua, Laura Langman, Bailey Mes, Malia Paseka, Grace Rasmussen, Maria Tutaia

COACH: Waimarama Taumaunu **ASST COACH:** Vicki Wilson OAM **MANAGER:** Esther Molloy **DOCTOR:** Dr Bobby Willcox PHYSIO: Sharon Kearney



2011

NETBALL WORLD CHAMPIONSHIPS 4-10 JULY 2011 **SINGAPORE**

TEAM

Leana de Bruin, Katrina Grant, Paula Griffin. Joline Henry, Laura Langman, Temepara George, Anna Scarlett, Anna Thompson, Maria Tutaia, Irene van Dyk, Casey Kopua, Liana Leota.

COACH: Ruth Aitken

ASST COACH: Waimarama Taumaunu

MANAGER: Esther Molloy **DOCTOR:** Jude Goulden PHYSIO: Sharon Kearnev

STATS

Silver Ferns finished second behind Australia.

Played 6, Won 5, Lost 1.



FAST FACTS

- · Australia and New Zealand played in the Final for the sixth time in seven finals played at a World Cup. Australia won 58-55.
- New Zealand defeated Australia 52-47 on Day 3 during pool play ending Australia's 21 match Test winning run.
- Australia (1967, 1991, 2015) became the second country to host the World Cup three times after New Zealand [1975, 1999, 2007].



- · Australia and New Zealand played in the Final for the 5th time in six finals played at a World Champs
- The 2011 Final was the first in Nethall World. Championship history to be decided after extra time.
- Irene van Dyk played at her 5th and final Netball World Cup equalling the NWC record for most tournaments. Van Dyk played for South Africa in 1995 and 1999 and New Zealand in 2003, 2007 and 2011,



NETBALL WORLD CHAMPIONSHIPS 10-17 NOVEMBER 2007 **AUCKLAND, NEW ZEALAND**

TEAM

Maree Bowden, Leana de Bruin, Paula Griffin. Joline Henry, Laura Langman, Sheryl Scanlan, Julie Seymour (vice-captain), Jodi Te Huna, Maria Tutaia, Irene van Dyk, Casey Williams, Adine Wilson (captain).

COACH: Ruth Aitken **ASST COACH:** Leigh Gibbs MANAGER: Jackie Barron **DOCTOR:** Jude Goulden PHYSIO: Sharon Kearney

STATS

Silver Ferns finished second behind Australia. Played 6, Won 5, Lost 1.



2003

WORLD NETBALL CHAMPIONSHIPS 10-20 JULY 2003 KINGSTON, JAMAICA

TEAM


Temepara Clark, Sheryl Clarke, Belinda Colling, Tania Dalton, Vilimaina Davu, Leana du Plooy, Adine Harper, Lesley Nicol, Anna Rowberry (captain), Anna Scarlett, Jodi Te Huna, Irene van Dyk

COACH: Ruth Aitken **ASST COACH:** Leigh Gibbs MANAGER: Sheryl Wells **DOCTOR:** Jude Goulden PHYSIO: Sharon Kearney

FITNESS COORDINATOR: Rob Nicholson

STATS

Silver Ferns won their fourth World Cahmpionship, third outright. Played 8, Won 8, Lost 0.



FAST FACTS

- New Zealand became the first country to host the World Championship/ Tournament three times.
- · Australia and New Zealand played in the Final for the 4th time in five finals played at a World Championship.
- New Zealand played just six matches in 2007 which is the lowest number of matches they have played at a Netball World Championship.



- · Jamaica became the third country to host the World Championship/ Tournament twice
- New Zealand were undefeated winning all eight matches.
- New Zealand broke a 16-year Gold Medal drought, last winning the World Cup in Glasgow in 1987.



WORLD NETBALL CHAMPIONSHIPS 21 SEPTEMBER - 1 OCTOBER 1999 CHRISTCHURCH, NEW ZEALAND

TEAM

Belinda Charteris, Belinda Colling (captain), Sonya Hardcastle, Adine Harper, Donna Loffhagen, Bernice Mene, Lesley Nicol, Anna Rowberry, Julie Seymour, Lorna Suafoa, Teresa Tairi, Linda Vagana

COACH: Yvonne Willering MANAGER: Sheryl Wells

PHYSIOTHERAPIST: Deborah Roche **SPORTS THERAPIST:** Bernice Bevan

STATS

Silver Ferns finished second behind Australia. Played 10. Won 9. Lost 1.



1995

WORLD NETBALL CHAMPIONSHIPS 15-25 JULY 1995 **BIRMINGHAM, ENGLAND**

TEAM

Belinda Blair, Julie Dawson, Sandra Edge [captain], Sharon Gold, Carron Jerram, Deborah Matoe, Bernice Mene, Lesley Nicol, Anna Rowberry, Tracy Shortland, Elisa Taringa, Noeline Taurua-Bennett.

COACH: Leigh Gibbs MANAGER: Sheryl Wells

PHYSIOTHERAPIST: Sharon Kearney MENTAL SKILLS TRAINER: Gilbert Enoka

STATS

Silver Ferns finished third behind Australia (1st) and South Africa [2nd]. Played 10, Won 8, Lost 2



FAST FACTS

- · New Zealand became the second country to host the World Championship twice (Auckland 1975).
- · The Final against Australia was the highest rating programme ever for Television New Zealand Two at the time.
- Australia defeated New Zealand (42-41) in the last second of the Final courtesy of a Sharelle McMahon goal.



- 1995 was the first time a trophy was presented to the winning team
- · England hosted the World Championship/Tournament for the second time (Eastbourne in 1963).
- · New Zealand finished 3rd third, their equal lowest finish at a NWC with 1975 in Auckland.



WORLD NETBALL CHAMPIONSHIPS 1-13 JULY 1991 SYDNEY, AUSTRALIA


TEAM

Julie Carter, Tanya Cox, Robin Dillamore, Sandra Edge (vice-captain), Tracy Eyrl-Shortland, Joan Hodson, Leonie Leaver, Ana Noovao, Waimarama Taumaunu (captain), Carron Topping, Sheryl Waite, Louisa Wall

COACH: Lyn Gunson MANAGER: Monica Leggat **PHYSIOTHERAPIST:** Linda Hare

STATS

Silver Ferns finished second behind Australia. Played 11, Won 10, Lost 1.



FAST FACTS

- · The name of the event was changed from World Tournament to Championship prior to the 1991 tournament in Sydney
- Semi-Finals and a Final were played for the first time in 1991 in Sydney
- · 1991 was the first time a World Championship was played indoors
- · The Silver Ferns were one of 20 teams to participate in Sydney
- Four players returned from the 1987 winning teams: Sandra Edge, Joan Hodson, Tracy Eyrl-Shortland and Waimarama Taumaunu



1987

WORLD NETBALL TOURNAMENT 15-28 AUGUST 1987 **GLASGOW, SCOTLAND**

TEAM

Tracey Eyrl, Rita Fatialofa, Tracey Fear (vice-captain), Margaret Forsyth, Leigh Gibbs (captain), Annette Heffernan, Sandra Mallett, Margharet Matenga, Angela Pule, Joan Solia, Waimarama Taumaunu, Julie Towns

COACH: Lois Muir

ASST COACH: Monica Leggat PHYSIO: Margaret Harp

STATS

Silver Ferns won their third World Tournament. their second outright. Played 11, Won 11, Lost 0



- The Silver Ferns were one of 17 teams to compete in Glasgow in 1987.
- Dame Lois Muir coached the Silver Ferns for a record a fourth time in 1987, which stands to this day.
- Five players returned from the 1983 World Tournament in Singapore; Rita Fatialofa, Tracey Fear, Waimarama Taumaunu, Margaret Forsyth, Leigh Gibbs and Margharet Matenga
- The Silver Ferns claimed their second World Netball title in 1987 in Glasgow with no team getting within 10-goals.
- Margharet Matenga, Margaret Forsyth and Leigh Gibbs became two-time World champions after claiming the title in 1987 and all three were members of the 1979 winning team.



WORLD NETBALL TOURNAMENT 11-24 JUNE 1983 **KENT RIDGE, SINGAPORE**

TEAM

Fatialofa, Tracey Fear, Margaret Forsyth, Leigh Gibbs, Margharet Matenga, Rhonda Meads, Lyn Gunson, Lynn Proudlove, Waimarama Taumaunu, Yvonne Willering

COACH: Lois Muir

MANAGER: Betty Steffensen

STATS

The Silver Ferns finished second behind Australia. Played 9, Won 8, Lost 1.



1979

WORLD NETBALL TOURNAMENT 12-25 AUGUST 1979 **PORT OF SPAIN, TRINIDAD & TOBAGO**

TEAM

Maxine Blomquist, Ruth Fathers, Margaret Forsyth, Janice Henderson, Margharet Kamana, Geane Katae, Leigh Mills, Marilyn Munro, Lyn Gunson (captain), Christine Pietzner, Lynn Proudlove, Yvonne Willering (vice-captain).

COACH: Lois Muir **CAPTAIN:** Pat Cleland

STATS

Silver Ferns, Australia and Trinidad & Tobago were joint winners. Played 12, Won 11, Lost 1.



FAST FACTS

- The Silver Ferns were one of 14 nations to compete in 1983 in Singapore.
- Dame Lois Muir coached the Silver Ferns at her third Netball World Cup in 1983 in Singapore.
- Six players returned from the 1979 World Cup to play in Singapore; Margaret Forsyth, Leigh Gibbs, Margharet Matenga, Lyn Proudlove, Lyn Gunson and Yvonne Willering.
- Lyn Gunson and Yvonne Willering played at their third and last World Cup in Singapore.



- The Silver Ferns were one of 19 nations who participated at the 1979 tournament in Trinidad & Tobago
- Dame Lois Muir led the Silver Ferns for the second time at a World Cup in 1979.
- Five players returned from the 1975 NWC in Auckland; Maxine Blomquist, Lyn Gunson, Marilyn Munro, Christine Pitzner and Yvonne Willering.
- The Silver Ferns were joint winners of the 1979 World Cup after Trinidad & Togabo beat Australia, Australia beat the Silver Ferns and then the Silver Ferns defeated Trinidad & Tobago to force at three-way tie.



WORLD NETBALL TOURNAMENT 22 AUGUST - 4 SEPTEMBER 1975 AUCKLAND, NEW ZEALAND

TEAM

Maxine Blomquist, Beth Carnie, Frances Granger, Lyn Gunson (vice-captain), Shirley Langrope (captain), Marilyn Munro, Christine Pietzner, Georgina Salter, Anne Taylor, Yvonne Willering

COACH: Lois Muir MANAGER: Doreen Hes

STATS

Silver Ferns finished third behind Australia [1st] and England [2nd]. Played 10, Won 8, Lost 1, Drew 1.



1971

WORLD NETBALL TOURNAMENT 30 DECEMBER 1970 - 12 JANUARY 1971 KINGSTON, JAMAICA


TEAM

Joan Harnett (captain), Nancey King, Shirley Langrope, Lorraine Mair, Olwyn McKay, Sandra Norman, Coral Palmer, Tilly Vercoe (vice-captain), Brenda Walker, Francis Wiringi

COACH: Taini Jamison MANAGER: Dal Knuckey

STATS

Silver Ferns finished in second place behind Australia. Played 8, Won 7, Lost 1.



VITALITY NETBALL WORLD CUP LIVERPOOL 2019

FAST FACTS

- New Zealand hosted the World Netball Tournament for the first time in 1975.
- · Dame Lois Muir coached the Silver Ferns for the first time at a Netball World Cup.
- · Shirley Langrope was the only player who played in 1971 in Kingston to compete in Auckland in 1975.
- · Yvonne Willering and Lyn Gunson played at their first of three Netball World Cups in Auckland.
- · The Silver Ferns finished 3rd, their equal lowest World Cup finish in 1975 after losing to England and drawing with Australia.



- The Silver Ferns were one of nine nations who participated at the third World Tournament in Kingston.
- · Taini Jamison coached the side for the second consecutive World Tournament.
- Joan Harnett played at her third World Tournament setting the Silver Ferns record of three tournaments.
- Two players returned from the 1967 winning team; Joan Harnett and Tilly Vercoe.



WORLD NETBALL TOURNAMENT 13-27 AUGUST 1967 PERTH, AUSTRALIA


TEAM

Judy Blair (captain), Joan Harnett (nee Martin), Tilly Vercoe (vice-captain), Elizabeth Rowley, Marqaret Gardiner, Ann Boelee, Sandra James, Mirth Soloman, Bllle Irwin, Pamela Hamilton,

COACH: Taini Jamison MANAGER: Edna Yates

STATS

The Silver Ferns were crowned World Champions. Played 7, Won 7, Lost 0.



1963

WORLD NETBALL TOURNAMENT 2-14 AUGUST 1963 **EASTBOURNE, ENGLAND**


TEAM

Lesley Baker, Judy Blair, Pam Edmonds (captain), Rebecca Faulkner, Harnett (nee Martin), Colleen McMaster, Betty McNamara, Lois Muir (vice captain), Elva Simpson, Mirth Soloman (nee Te Moananui).

COACH: Dixie Cockerton MANAGER: Joyce McCann

STATS

Silver Ferns finished second behind Australia. Played 10, Won 9, Lost 1.



FAST FACTS

- · The Silver Ferns were one of eight teams to participate at the second World Tournament in Perth.
- · The Silver Ferns claimed their first world Netball crown winning all seven matches including a 40-34 victory over Australia in the final match of the tournament to take the title.
- · Taini Jamison coached the Silver Ferns at her first of two World Tournaments.
- · Three players returned from the 1963 team; Judy Blair, Joan Harnett and Mirth Soloman.



- The team travelled to Eastbourne by ship taking six weeks.
- The Silver Ferns were one of 11 teams who participated at the first World Tournament.
- · Dame Lois Muir was vice captain of the side.
- They beat Northern Ireland 112-4, which at the time was the World Record score.



NEW ZEALAND CAPTAINS

1938 Margaret Matangi

1948 Oonah Shannahan, Beverley Malcolm

and Betty Plant (one match each)

1960 June Waititi (now Mariu)

1963 Pam Edmonds (now Barham)

1967 Judy Blair

1970 - 1971 Joan Harnett

1974 - 1975 Shirley Langrope

1978 - 1985 Lyn Gunson

1986 - 1987 Leigh Gibbs

1988 Tracey Fear

1989 - 1991 Waimarama Taumaunu

1991 Julie Townsend

1992 Ana Noovao

1992 - 1993 Julie Carter

1994 - 1995 Sandra Edge

1996 - 1997 Lesley Nicol

1997 Bernice Mene

1997 - 1999 Belinda Colling

2000 - 2001 Bernice Mene

2002 Julie Seymour

2002 - 2004 Anna Rowberry

2005 - 2007 Adine Wilson

2008 Julie Seymour

2009 - 2011 Casey Williams

2011 Laura Langman

2012 - 2015 Casey Kopua (nee Williams)

2016 - 2018 Katrina Grant

2018 - Laura Langman



NEW ZEALAND COACHES

1938 - 1948

1960 - 1963

1967 - 1971

1974 - 1968

1989 - 1993

1994 - 1997

1997 - 2001

2002 - 2011

2011 - 2015

2015 - 2018

2018 -

Myrtle Muir

Dixie Cockerton

Taini Jamison

Lois Muir

Lyn Gunson

Leigh Gibbs

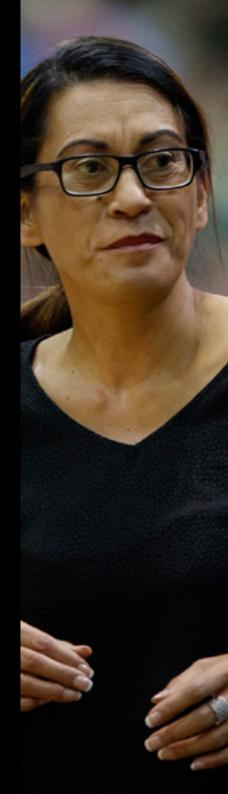
Yvonne Willering

Ruth Aitken

Waimarama Taumaunu

Janine Southby

Noeline Taurua



HIGH PERFORMANCE

Results from international fixtures. New Zealand scores listed first.

1938 First International Match. Melbourne, Australia

v Australia: 11-40

1948 Australian tour of New Zealand

v Australia: 16-27, 13-44, 22-44

1960 tour of Australia

v Australia: 49-40, 39-44, 45-46

1963 World Tournament, England

v Australia: 36-37 v Jamaica: 61-31 v England: 56-29

v Trinidad & Tobago: 51-23

v Scotland: 85-7

v Northern Ireland: 112-4

v Wales: 88-15 v Sri Lanka: 89-9 v South Africa: 60-13 v West Indies: 73-23

1967 World Tournament, Perth

v Australia: 40-34 v Jamaica: 51-20 v England: 50-24

v Trinidad & Tobago: 53-28

v Scotland: 76-14 v Singapore: 74-5 v South Africa: 41-39

1969 Australian tour of New Zealand

v Australia: 39-49, 43-39

1970 Pre-International **Tournament Games**

v Singapore: 42-11 v Barbados: 52-19, 63-20

1971 World Tournament, Jamaica

v Australia: 42-48 v Jamaica: 52-32 v England: 42-40

v Trinidad & Tobago: 47-33

v Scotland: 61-17

v Northern Ireland: 90-12

v Wales: 83-21 v Bahamas: 108-10

1972 tour of Fiji, Western Samoa and Tonga

v Western Samoa: 47-9, 29-8 v Tonga: 46-18

1974 tour of England and Singapore

v England: 53-46, 47-44, 52-42

v Singapore: 117-9

1975 World Tournament, Auckland

v Australia: 34-34 v Jamaica: 58-23 v England: 38-39

v Trinidad & Tobago: 49-33

v Scotland: 81-35

v Northern Ireland: 80-11

v Wales: 88-16 v Singapore: 64-17 v Fiji: 96-25

v Papua New Guinea: 103-15 v International Seven: 28-9

1978 Trinidad & Tobago tour

v Trinidad & Tobago: 36-36, 29-28

1979 tour of Jamaica

of New Zealand

v Jamaica: 58-30, 35-31, 53-31

1979 World Tournament, Trinidad

v Australia: 36-38 v Jamaica: 56-28 v England: 53-26

v Trinidad & Tobago: 33-27

v Scotland: 58-17

v Northern Ireland: 56-23

v St Lucia: 48-27

v Republic of Ireland: 95-7 v St Kitts-Nevis: 58-26 v Antiqua: 62-29

v Barbados: 41-24, 60-28

1979 tour of England

v England: 56-41, 52-43

1981 England tour of New Zealand

v England: 48-40, 46-46, 47-43

1981 in Australia - Tri-tests

v Australia: 37-32, 48-29, 37-34 v England: 30-21, 34-20, 35-29

1982 Australia tour of New Zealand

v Australia: 54-41, 53-52, 28-33

1982 in UK

v England: 54-36, 56-34, 64-38

v Scotland: 46-16 v Wales: 86-26

1983 World Tournament, Singapore

v Australia: 42-47 v Jamaica: 45-42

v England: 51-36, 55-34 v Trinidad & Tobago: 35-30 v Northern Ireland: 63-22 v Sri Lanka: 76-19

v Hong Kong: 85-4 v Canada: 76-12

1985 Australian Games

v Australia: 27-27. 31-27 v England: 23-19, 32-20 v Trinidad & Tobago: 37-20

1985 Trinidad & Tobago tour of **New Zealand**

v Trinidad & Tobago: 35-30, 41-36

1985 in Scotland and Northern Ireland

v Scotland: 64-14, 75-14 v Northern Ireland: 63-23, 69-10

1985 World Games, London

v Australia: 39-37 v Jamaica: 35-31 v England: 34-29 v Scotland: 39-8

v Northern Ireland: 52-15

1986 Tri-Series

In New Zealand

v Australia: 27-37, 27-33, 27-30 v Jamaica: 39-39, 40-38, 32-21

In Australia

v Australia: 19-35, 19-31, 31-28 v Jamaica: 44-31, 48-35, 58-26

1987 Milo Series in New Zealand

v England: 44-44, 42-36, 43-36

1987 World Tournament, Glasgow

v Australia: 39-28 v England: 45-30, 47-37 v Trinidad & Tobago: 49-37

v Scotland: 67-15

v Northern Ireland: 81-16

v Wales: 94-13 v Barbados: 53-28 v Cook Islands: 78-27 v Republic of Ireland: 81-16

v Bermuda: 89-8 v Malavsia: 78-9

1988 Milo Series in New Zealand

v Trinidad & Tobago: 43-40, 37-38, 48-25

1988 in England

v England: 46-27, 47-25, 40-30

1989 Milo Series in New Zealand

v Australia: 47-46, 51-47, 49-37

1989 World Games, Karlsruhe

v Australia: 33-29 v England: 32-24 v Scotland: 58-9 v Fiji: 67-17

v Cook Islands: 58-19

1990 Commonwealth Games Demo Match, New Zealand

v Australia: 35-53

1990 Milo Series in New Zealand

v Jamaica: 64-35, 61-32, 69-21

1990 Johnson & Johnson Series, Australia

v Australia: 42-44, 57-51, 40-52 v England: 61-41

1991 Milo Series in New Zealand

v England: 56-29, 57-25, 57-44

1991 World Championships, Sydney, Australia

v Australia: 52-53 v Jamaica: 68-63 v England: 53-33

v Vanuatu: 96-27

v Northern Ireland: 93-21 v Papua New Guinea: 91-29

v Namibia: 78-44 v Canada: 86-24 v Hong Kong: 104-14 v Republic of Ireland: 86-26 v Cook Islands: 94-40

1992 Milo World Series Netball in New Zealand

v Trinidad & Tobago: 52-42, 57-47, 57-53

1992 Kleenex Cup, Australia

v Australia: 46-67, 45-55, 37-64

1992 United Kingdom Tour

v England: 62-34, 60-26, 58-33

Exhibition Match

v Republic of Ireland: 59-9

1993 Milo World Series in New Zealand

v Cook Islands: 71-48. 76-52

v Namibia: 94-16

1993 World Games, The Haque

v Australia: 36-62 v Jamaica: 60-47 v England: 57-29 v Wales: 85-23 v Canada: 76-22

1994 Milo World Series

v Australia: 49-52, 44-47, 53-49

1994 tour of Jamaica

v Jamaica: 71-42, 66-41, 72-44

1995 Silver Ferns v South Africa

v South Africa: 67-49

1995 Milo Series

v England: 64-42, 60-36, 55-36

1995 World Netball Championships. Birmingham, England

v Australia: 44-45 v Jamaica: 70-52 v England: 60-31

v Namibia: 87-22

v Cayman Island: 114-15 v South Africa: 57-59

v Barbados: 77-44

v Canada: 78-37 v Cook islands: 81-49

v Western Samna: 60-31

1996 Fisher & Pavkel Series

v South Africa: 63-39, 51-31, 60-47

1996 Milo Cup

v Australia: 40-49, 39-58, 35-56

1996 Fisher & Paykel Cup

v Australia: 51-60

68 VITALITY NETBALL WORLD CUP LIVERPOOL 2019

1997 Fisher & Paykel International Series

v Jamaica: 64-44, 55-43, 51-47

v Cook Islands: 78-39

1997 Fisher & Paykel Cup, Mystery Creek, Hamilton

v Australia: 43-49

1997 Tour to UK/Malaysia

v England: 47-35, 53-41, 70-45

v Wales: 77-39 v Malaysia: 69-19

1998 Fisher & Paykel International Series

v Australia: 47-58, 49-58, 48-52

1998 Commonwealth Games, Kuala Lumpur

v Wales: 94-21 v Malawi: 77-41

v Cook Islands: 90-28 v Sri Lanka: 92-16 v South Africa: 63-35

v England: 70-30 (Semi-final) v Australia: 39-42 (Final)

1999 Tour of Jamaica

v Jamaica: 54-54, 62-47

1999 Fisher & Paykel Cup

v Australia: 60-48

1999 Fisher & Paykel Series

v South Africa: 72-33, 82-39, 65-47

1999 World Championships, New Zealand

v Trinidad & Tobago: 74-41 v Northern Ireland: 92-26

v Wales: 73-27 v Canada: 90-22 v Cook Islands: 74-43 v South Africa: 68-39 v Barbados: 71-35

v Fiji: 81-38 (Quarter-final) v Jamaica: 55-53 (Semi-final) v Australia: 41-42 (Final)

2000 Fisher & Paykel Cup, Australia

v Australia: 30-53

2000 Fisher & Paykel Series

v Team Pasifika: 77-35, 64-38 v World 7: 47-51, 52-51, 60-47

2000 tour of South Africa

v Australia: 52-40

v South Africa: 88-34, 81-35

2001 Tri Nations Tournament, Australia

v Australia: 55-40, 52-62 v South Africa: 74-37, 86-30

2001 Fisher & Paykel Series

v Australia: 78-30, 65-29, 69-47

2001 Fisher & Paykel Series

v Australia: 47-51, 58-47, 46-50

2002 tour to Jamaica

v Jamaica: 46-44, 44-54, 44-42

2002 Fisher & Paykel Series

v Barbados: 88-27, 87-35, 84-22

2002 Commonwealth Games, Manchester

v Jamaica: 69-51 v England: 67-35 v Wales: 81-23 v Canada: 101-17 v Sri Lanka: 116-26 v Australia: 55-57 (Final)

2002 Fisher & Paykel Series

v South Africa: 71-33, 86-37

2003 UK Tour

v England: 52-36, 61-40, 64-45

2003 Fisher & Paykel Series

v England: 65-41, 55-35, 48-41

2003 World Netball Champs, Jamaica

v Niue: 99-11 v Barbados: 84-45 v Cook Islands: 107-17 v England: 60-41 v Fiji: 79-24 v Samoa: 81-28 v Jamaica: 56-37

v Australia: 49-47 (Final)

2004 Fisher & Paykel Series

v Australia: 54-45, 52-50, 53-46

2004 Holden Astra Series in Australia

v Australia: 49-54, 50-42, 51-53

2005 Fisher & Paykel Series

v England: 52-30, 74-30, 55-40

2005 Holden Astra Netball Test in Australia

v Australia: 50-43

2005 Fisher & Paykel Cup

v Australia: 61-36

2005 Silver Ferns Tri-Series

v Jamaica: 57-39, 67-32 v Barbados: 77-21

2006 XVIII Commwealth Games, Australia

v St Vincent: 98-31

v Fiji: 80-26

v South Africa: 74-37 v England: 55-40 v Malawi: 67-39 v Jamaica: 61-41 v Australia: 60-55

2006 Holden Test Series

v Australia: 52-40. 38-48

2006 Fisher & Pavkel Test

v South Africa: 94-25

v Australia: 47-51, 43-37, 40-46

2007 Tri-Nations Series

v England: 45-50 v Australia: 47-50

2007 Fisher & Paykel Series

v Jamaica: 80-36, 68-46 v Australia: 46-53

2007 Holden Test Series

v Australia: 67-65, 47-54

2007 12th World Champs, New Zealand

v Malawi: 85-26 v Wales: 86-24 v Botswana: 76-20 v South Africa: 82-23 v Jamaica: 59-49 v Australia: 38-42

2008 New World International **Netball Series**

v Australia: 51-53, 38-31 v England: 65-26, 38-40, 61-22

2008 Holden Netball Series

v Australia: 46-41, 41-43

2009 New World International **Netball Series**

v World 7: 44-48, 44-53, 46-41 v Australia: 46-47, 52-36

2009 Holden Netball Test Series. Australia

v Australia: 53-50, 44-48, 33-36

2009 Co-operative Series, England

v England: 65-59

2009 Sunshine Series in Jamaica

v Jamaica: 61-56, 50-53

2010 New World Netball Series

v Samoa: 92-28

v Jamaica: 58-35, 62-40 v Australia: 59-40, 40-46

2010 Holden Netball Test Series in Australia

v Australia: 43-48

2010 XIX Commonwealth Games, India

v Papua New Guinea: 102-21 v Cook Islands: 87-24

v England: 47-41 v South Africa: 70-29 v Barbados: 97-22 v Jamaica: 59-43 v Australia: 66-64

2011 Fiat International Netball Series, England

v England: 42-40, 41-39, 47-40

2011 New World Netball Series

v Australia: 47-52, 45-42

2011 13th World Champs, Singapore

v Fiji: 80-5 v Wales: 91-21

v Trinidad & Tobago: 75-23 v South Africa: 58-28

v England: 49-34 v Australia: 57-58

2011 New World Netball Series

v England: 62-40, 53-32

2011 Holden Test Series

v Australia: 49-48, 44-51, 41-44

2012 New World Netball Series

v Australia: 54-52, 50-49, 53-59

2012 Holden Test Series

v South Africa: 63-27 v England: 61-43 v Australia: 48-68

2012 Quad Series

v England: 57-46 v South Africa: 63-24 v Australia: 48-43

2013 New World Netball Series

v Australia: 55-51, 45-48, 50-58,

47-52, 49-50

v Malawi: 70-32, 68-49, 72-39

2014 FIAT International Netball Series in **England**

v Jamaica: 52-46 v England: 49-32

2014 XX Commonwealth Games, Scotland

v Malawi: 50-47 v Scotland: 71-14

v Northern Ireland: 78-29

v St Lucia: 88-19 v Jamaica: 50-42 v England: 35-34 v Australia: 40-58

2014 Netball Test Series, Australia

v Australia: 40-49, 34-47

2014 New World Netball Series

v England: 38-42, 52-38

2015 Oceania Netball Series, Fiji

v Fiji: 81-28, 76-34 v Samoa: 89-23

2015 New World Netball Series

v South Africa: 68-44, 67-28

2015 14th Netball World Cup, Australia

v Barbados: 73-38

v Trinidad & Tobago: 74-38

v Australia: 52-47 v Jamaica: 55-48 v Malawi: 57-49 v Ugangda: 76-33 v England: 50-39 v Australia: 55-58

2015 Constellation Cup, New Zealand

v Australia: 44-50

2015 Constellation Cup, Australia

v Australia: 50-47, 58-47

2016 Quad Series, NZ & Aus

v England: 65-39 v South Africa: 65-46 v Australia: 55-60

2016 Taini Jamison Trophy, NZ

v Jamaica: 72-34, 61-38, 66-38

2016 Constellation Cup, Aus & NZ

v Australia: 56-68, 53-51, 50-62, 45-49

2017 Quad Series (Northern), Sth Afr & Eng

v Australia: 50-57 v England: 61-37 v South Africa: 70-39

2017 Wales Tour, Wales

v Wales: 92-27, 72-39

2017 Quad Series (Southern), Aus & NZ

v South Africa: 63-56 v England: 45-49 v Australia: 57-47

2017 Taini Jamison Trophy, NZ

v England: 62-55, 46-49, 62-55

2017 Constellation Cup, NZ & Aus

v Australia: 54-57, 52-60, 43-55, 42-58

2018 Quad Series (Northern), Eng & SA

v England: 57-64 v South Africa: 51-46 v Australia: 48-67

2018 Taini Jamison Trophy, NZ

v Malawi: 75-42 v Jamaica: 51-59 v Fiji: 88-27 v Jamaica: 53-59

2018 Commonwealth Games, Aus

v Uganda: 64-51 v Wales: 70-44 v Malawi: 53-57 v Scotland: 60-29 v England: 45-54 v Australia: 44-65 v Jamaica: 55-60

2018 Constellation Cup, NZ & Aus

v Australia: 42-57, 47-56, 55-44, 47-58

2018 Quad Series (Southern)

v England: 39-52 v South Africa: 61-37 v Australia: 55-60

2019 Quad Series (Northern)

v England: 41-54 v Australia: 50-53 v South Africa: 62-60 - ET

TOTAL GOALS

For: **28,535**

Against: 18,327



